Lancaster and Dauphin County Poll Results November 2022

Clean and Prosperous America Change Research

Methodology

- 201 BIPOC voters aged 35 or younger
- Conducted online from November 12 28

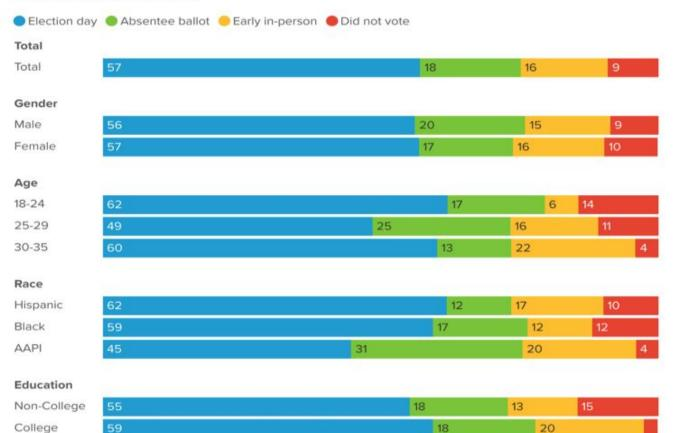
On behalf of Clean and Prosperous America, Change Research surveyed 201 BIPOC voters aged 35 or younger in Lancaster and Dauphin counties, PA from November 12 - 28, 2022. Respondents were recruited into an online survey instrument via Dynamic Online Sampling, which continuously rebalances online advertisements to obtain a representative sample, as well as via SMS from a voter-file sample. Post-stratification was done on gender, region, age, and ethnicity. Change Research is a member of the American Association of Public Opinion Researchers (AAPOR) Transparency Initiative.

Voting Method

Voting Method

CHANGE RESEARCH

Did you vote before election day at an early vote location, in person on election day or using an absentee ballot in the mail?



Voting decision

CHANGE RESEARCH

When did you decide how you were going to vote?



🛑 In the last few days 😑 Last week 🛑 In October 🔵 In September 🔘 Before September

Total 14 Total 5 7 Gender Male 8 13 6 16 Female 19 Age 22 18-24 7 4 22 25-29 4 55 38 30-35 8 Race

Hispanic Black AAPI

12		6	15	5	63	
8	5	21		1	2	54
25				11	7	56

Education

Non-College College

17		6	12	9	56
12	3	17		4 64	

Vote **Decision** Timing

Voter's Guide Usage

Voter's Guide Usage

CHANGE RESEARCH

h I a un

Did you use a voter's guide to help inform your decision this election? If so, which sections of the ballot did you use the voter's guide for? Please select all that apply.

	Total	Male	Female	18-24	25-29	30-35	Hispanic	Black	AAPI	Non- College	College
No, I didn't use a voter's guide	78	80	75	78	81	75	78	86	69	78	77
Yes for local races	18	16	19	12	19	20	17	9	27	16	19
Yes for state legislative races	13	12	15	14	10	15	10	10	14	9	17
Yes for state executive races	13	12	14	14	10	14	10	11	16	9	17
Yes for ballot measures	12	12	13	15	13	10	14	4	12	11	13
Yes for federal races	9	8	9	7	7	11	4	6	13	7	10

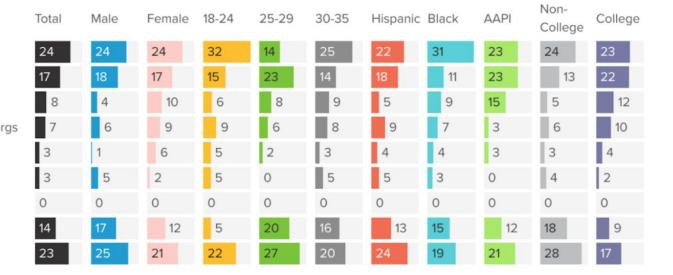
Campaign Contact

Campaign Contact

CHANGE RESEARCH

Were you contacted by a political party, candidate, campaign, or organization about this year's election? If so, by who?

Contacted by Dems only Contacted by both parties Contacted by Dems and Issue-based groups Contacted by Dems, Reps, and Issue-based orgs Contacted by Issue-bassed org only Contacted by Reps only Contacted by Reps and Issue-based orgs Haven't been contacted Not sure

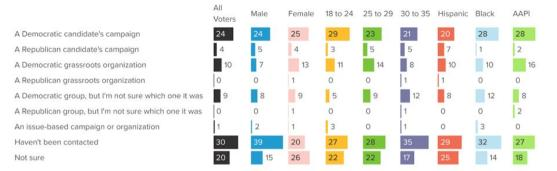


Campaign Contact, Aug vs Nov

Election Contact August survey

CHANGE RESEARCH

Have you been contacted by a political party, candidate, campaign, or organization about this year's election? If so, by who?



Campaign Contact November survey

CHANGE RESEARCH

Were you contacted by a political party, candidate, campaign, or organization about this year's election? If so, by who?

	Total	Male	Female	18-24	25-29	30-35	Hispanic	Black	AAPI	Non- College	College
Contacted by Dems only	24	24	24	32	14	25	22	31	23	24	23
Contacted by both parties	17	18	17	15	23	14	18	11	23	13	22
Contacted by Dems and Issue-based groups	8	4	10	6	8	9	5	9	15	5	12
Contacted by Dems, Reps, and Issue-based orgs	7	6	9	9	6	8	9	7	3	6	10
Contacted by Issue-bassed org only	3	1	6	5	2	3	4	4	3	3	4
Contacted by Reps only	3	5	2	5	0	5	5	3	0	4	2
Contacted by Reps and Issue-based orgs	0	0	0	0	0	0	0	0	0	0	0
Haven't been contacted	14	17	12	5	20	16	13	15	12	18	9
Not sure	23	25	21	22	27	20	24	19	21	28	17

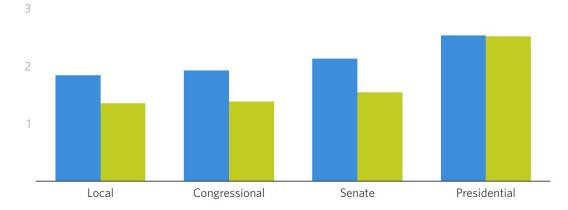


Per CIRCLE (Tufts University Tisch College)

Youth of Color Who Were Contacted by a Community Organization Were More Likely to Pay Attention to 2020 Local, Congressional, and Senate Elections

0 = low attention; 3 = high attention

Contacted by community organization 📒 Not contacted



Only youth of color (ages 18 to 29) in the Mountain, South Atlantic, and West South Central regions were included in the above analyses.

CIR LE Tufts University Tisch College · CIRCLE Source: CIRCLE 2020 Post-Election National Poll